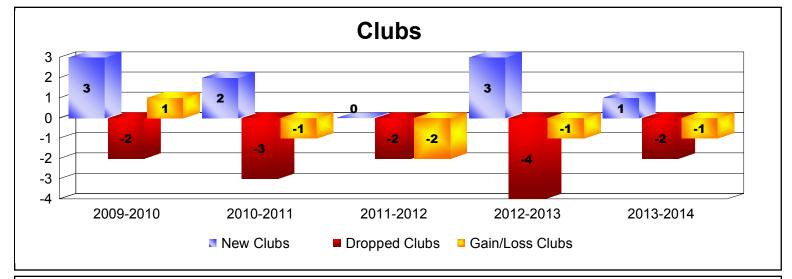
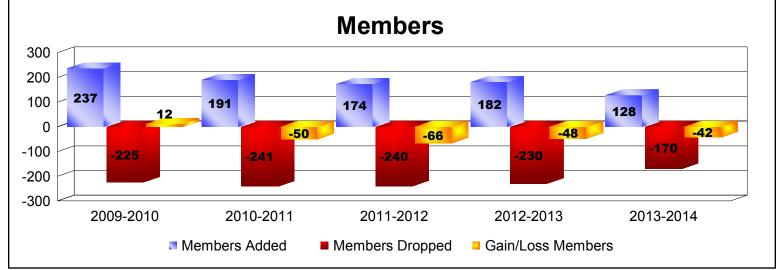
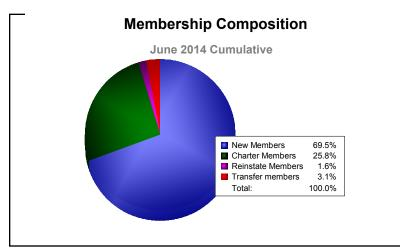
District 7 I

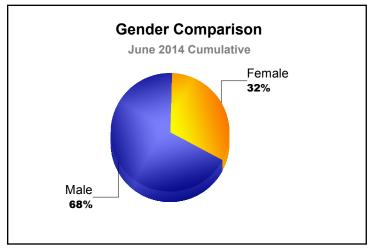
As of June 2014 Cumulative

Year	New Clubs	Dropped Clubs	Gain/ Loss Clubs	New Members	Charter Members	Reinstate Members	Transfer Members	Total Member Added	Total Members Dropped	Gain/ Loss Members
2009-2010	3	-2	1	146	73	6	12	237	-225	12
2010-2011	2	-3	-1	131	47	9	4	191	-241	-50
2011-2012	0	-2	-2	156	0	8	10	174	-240	-66
2012-2013	3	-4	-1	92	71	4	15	182	-230	-48
2013-2014	1	-2	-1	89	33	2	4	128	-170	-42
Average	2	-3	-1	123	45	6	9	182	-221	-39









MBR0065 Page 1 of 1 9/2/2014 12:31:58PM